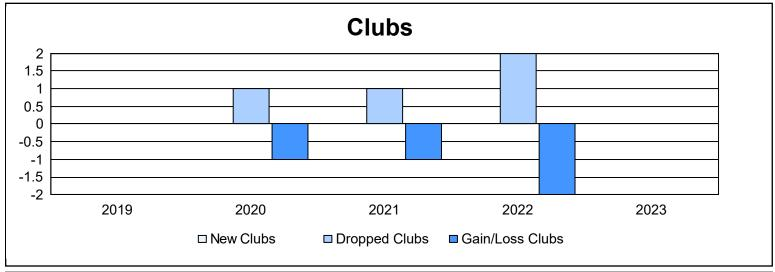
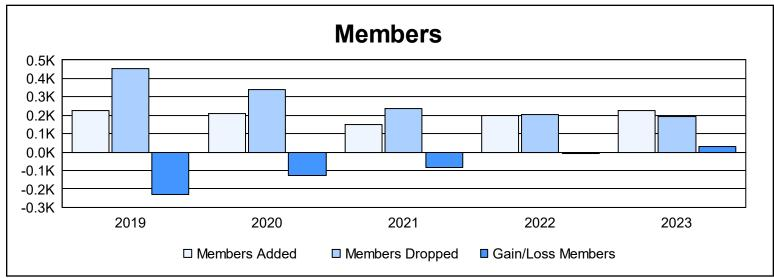
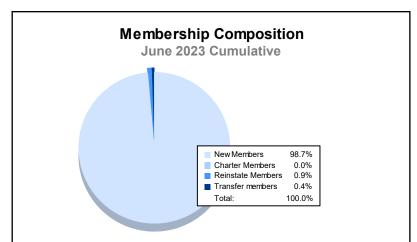
District 333 A

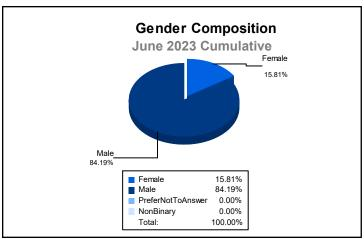
As of June 2023 Cumulative

Year	New Clubs	Dropped Clubs	Gain/ Loss Clubs	New Members	Charter Members	Reinstate Members	Transfer Members	Total Member Added	Total Members Dropped	Gain/ Loss Members
2018-2019	0	0	0	224	0	2	1	227	455	-228
2019-2020	0	1	-1	207	0	3	2	212	341	-129
2020-2021	0	1	-1	149	0	1	2	152	238	-86
2021-2022	0	2	-2	191	0	1	4	196	205	-9
2022-2023	0	0	0	221	0	2	1	224	193	31
Average	0	1	-1	198	0	2	2	202	286	-84









MBR0065 Page 2 of 2 5/10/2024 0:27:07PM